

The Michigan Youth Risk Behavior Survey (YRBS) is part of a nationwide surveying effort led by the Centers for Disease Control and Prevention (CDC) to monitor students' health risks and behaviors in six categories identified as most likely to result in adverse outcomes. These categories include unintentional injury and violence, tobacco use, alcohol and other drug use, sexual behaviors that contribute to unintended pregnancy or disease, dietary behaviors, and physical inactivity. High response rates allow results of the 2009 YRBS to be generalized to all Michigan students in grades 9-12.



Of Vital Concern: The National Perspective

Homicide is the second leading cause of death among all youth aged 15-19 years and is the leading cause of death among black youth aged 15-19 years. In 2005, 84% of homicide victims 15 to 19 years old were killed with firearms. Firearms intensify violence and increase the likelihood of fatality in a conflict. Of all violent deaths that occurred on school property between 1994 and 2006, 65% involved firearms. Nearly 100% of school districts have a policy prohibiting weapon possession or use by high school students on school property. Among high school students nationwide in 2007, 18% had carried a weapon, 5% had carried a gun, and 6% had carried a weapon on school property on at least 1 day during the 30 days before the survey.

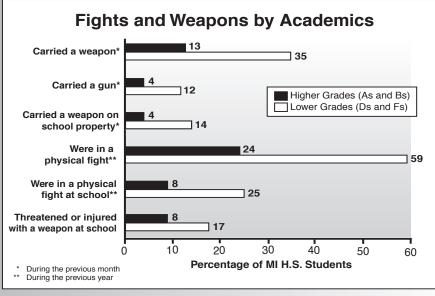
Physical fighting is a marker for other problem behaviors and is associated with serious injury-related health outcomes. Bullying victimization is associated with depression, suicidal ideation, increased odds of repeated common health problems, school absenteeism, psychological distress, and feeling unsafe at school.

Suicide is the third leading cause of death among youth aged 15-19. The suicide rate for persons aged 15-19 was 7.7 per 100,000 in 2005 down from 8.2 per 100,000 in 2003. Among high school students nationwide in 2007, 14% had seriously considered attempting suicide, 11% had made a plan about how they would attempt suicide, and 7% had attempted suicide one or more times during the 12 months before the survey.



2009 Survey Results

- The majority of students had not carried a gun or carried a weapon of any kind on school property.
- The majority of students had not experienced violence, such as fights resulting in injury and threats with weapons, and had not missed school due to feeling unsafe. However, nearly a quarter had experienced some form of bullying¹ at school in the past year.
- Students with low grades were more likely than students with higher grades² to experience violence on and off school property, including carrying weapons and guns, fighting, and being threatened or injured with a weapon (Figure 1).



¹ Bullying is when one or more students tease, threaten, spread rumors about, hit, shove, or hurt another student over and over again.

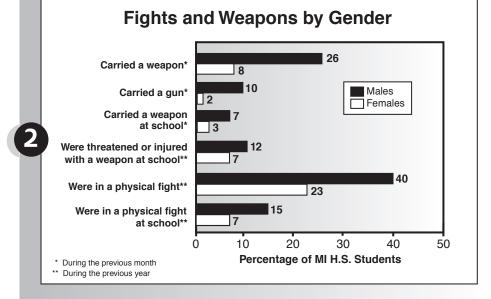
² Self report grades earned in school are used to assess academic achievement with high grades representing students with mostly As and Bs, average grades with Cs, and low grades with mostly Ds and Fs. Michigan Youth Risk Behavior Survey

VIOLENCE AND SUICIDE

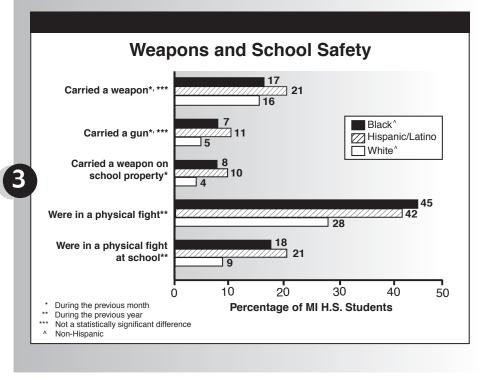
Fact 💁 Sheet

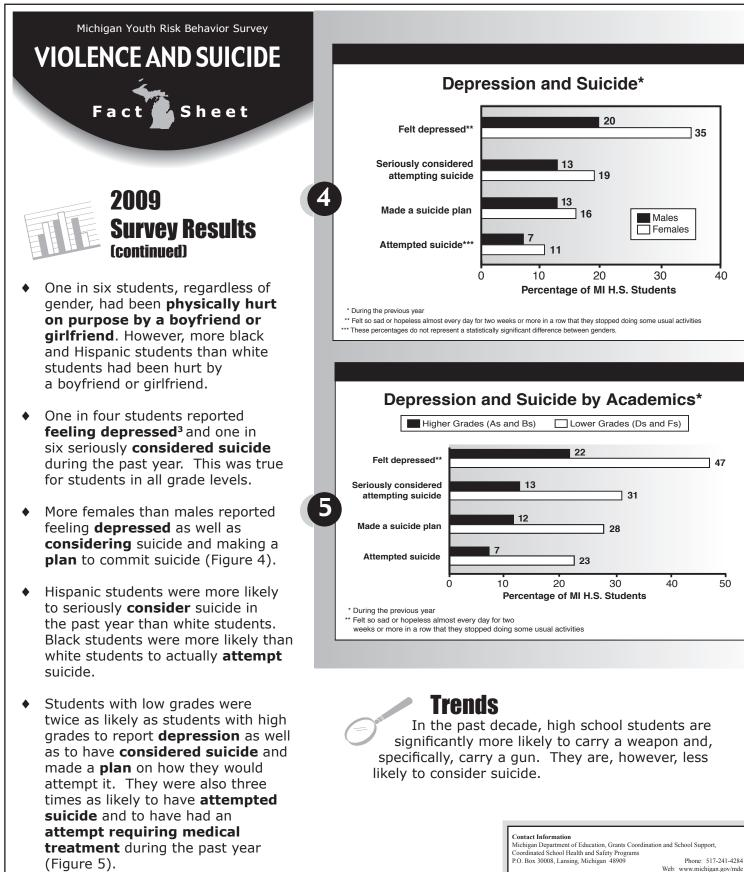


- Males were three times more likely than females to carry a weapon and five times more likely to carry a gun. They were also more likely to carry a weapon on school property and to be threatened or injured with a weapon at school (Figure 2).
- Black and Hispanic students were more likely than white students to have been in a **physical fight** on and off school property and Hispanic students were more likely than white students to have been in a **fight requiring treatment.**
- Black and Hispanic students were more likely than white students to carry a weapon on school property as well as skip school because they did not feel safe. Hispanic students were also twice as likely as white students to have been threatened with a weapon at school (Figure 3).
- More ninth and tenth graders than twelfth reported having had been bullied at school.
- Males were more likely than females to have been in a physical fight and two times more likely to have been in a fight at school (Figure 2).



2009





³ Feeling depressed means feeling so sad or hopeless almost every day for more than two weeks in a row that they stopped doing some usual activities.

State of Compliance With Federal Law

State of Compliance with rederal Law The Michigan Department of Education complies with all Federal laws and regulations prohibiting discrimination, and with all requirements and regulations of the U.S. Department of Education 5,000 pieces printed at approx. \$.09 each, total cost \$450.00.

Michigan State Board of Education

Kathleen N. Straus, President Carolyn L. Curtin, Secretary Nancy Danhof, NASBE Delegate Reginald M. Turner

Jennifer M. Granholm, Governor

Michael P. Flanagan, Superintendent of Public Instruction

Ex-Officio

John C. Austin, Vice President Marianne Yared McGuire, Treasurer Elizabeth W. Bauer Casandra E. Ulbrich Michigan Youth Risk Behavior Survey

VIOLENCE AND SUICIDE

Fact Sheet

			C	ordinated School Health & Safety Programs						
SURVEY QUESTION	MI	GENDER		GRADE				RACE/ETHNICITY		
	2009	М	F	9	10	11	12	Black^	Hispanic /Latino	White^
% of students who carried a weapon , such as a gun, knife or club, on one or more of the past 30 days	17	26	8	17	18	16	15	17	21	16
% of students who carried a gun on one or more of the past 30 days	6	10	2	5	7	6	5	7	11	5
% of students who carried a weapon , such as a gun, knife or club, on school property on one or more of the past 30 days	5	7	3	4	5	6	6	8	10	4
% of students who did not go to school on one or more of the past 30 days because they felt unsafe at school or on their way to or from school	7	7	7	5	8	9	7	17	16	4
% of students who had been threatened or injured with a weapon on school property one or more times during the past 12 months	9	12	7	11	11	8	8	11	16	8
% of students who were in a physical fight one or more times during the past 12 months	32	40	23	35	32	34	26	45	42	28
% of students who were injured in a physical fight and had to be treated by a doctor/nurse one or more times during the past 12 months	5	5	3	4	6	5	4	7	8	4
% of students who were in a physical fight on school property one or more times during the past 12 months	11	15	7	14	12	12	7	18	21	9
% of students who were ever hit, slapped or physically hurt on purpose by their boyfriend/ girlfriend during the past 12 months	15	15	15	12	17	15	17	23	22	13
% of students who had ever been bullied on school property during the past 12 months	24	21	27	30	25	23	16	18	30	25
% of students who ever felt so sad or hopeless almost every day for two weeks or more in a row that they stopped doing some usual activities during the past 12 months	27	20	35	27	28	28	27	28	36	27
% of students who seriously considered attempting suicide during the past 12 months	16	13	19	18	15	17	13	17	23	15
% of students who made a plan about how they would attempt suicide during the past 12 months	15	13	16	16	13	16	13	16	21	14
% of students who actually attempted suicide one or more times during the past 12 months	9	7	11	10	10	10	7	16	13	7
% of students whose attempted suicide resulted in an injury, poisoning, or overdose that had to be treated by a doctor or nurse during the past 12 months	3	3	3	3	3	3	3	5	6	2

2009

Weenen

^Non-Hispanic

For additional information on the YRBS results, please log on to www.michigan.gov/yrbs